## In-vessel Calibration Light Source hardware status

# T.M. Biewer Oak Ridge National Laboratory


#### Slides for telecon Apr. 17, 2010



#### OAK RIDGE NATIONAL LABORATORY

Managed by UT-Battelle for the Department of Energy

# **In-vessel diagnostic calibration on JET**

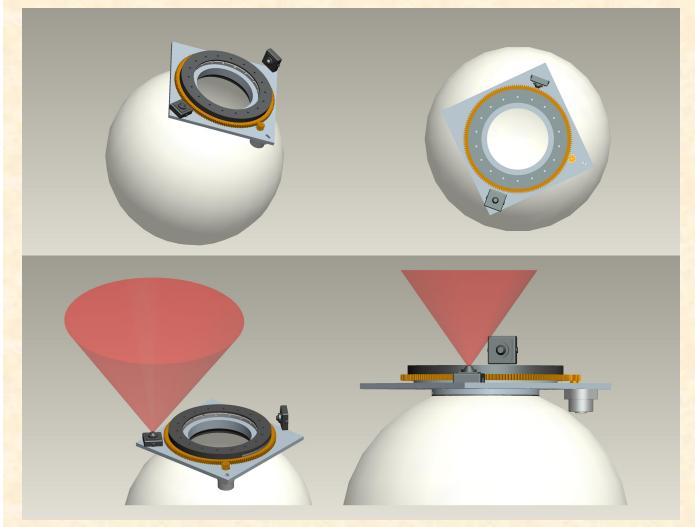


- ITER demonstration technology for *in-situ*, absolute intensity calibration of optical diagnostics via "remote handling."
- ~20 visible diagnostics to be calibrated on JET in 2010 using this technique.

OAK RIDGE NATIONAL LABORATORY U. S. DEPARTMENT OF ENERGY



# **Iris and cameras implementation: 1**






T.M. Biewer, ORNL

## **Iris and camera implementation: 2**







**U. S. DEPARTMENT OF ENERGY** 




http://www.youtube.com/watch?v=RD9XPvIIduY

UT-BATTELLE

4/8

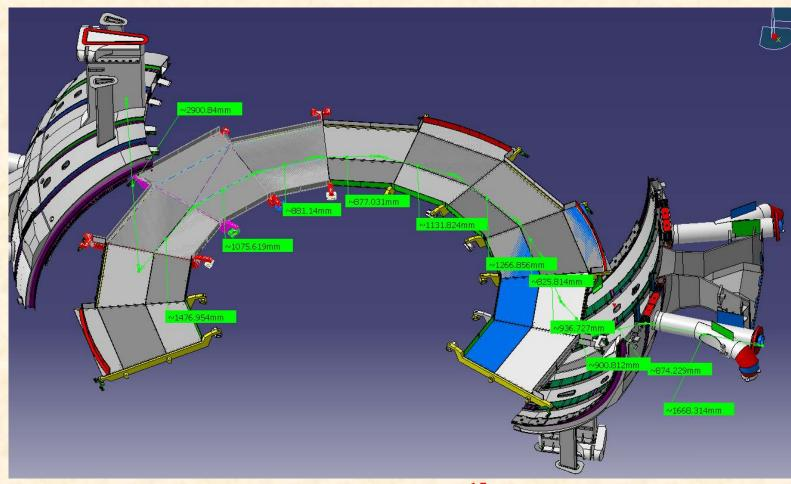
#### **RH compatible connectors**



OAK RIDGE NATIONAL LABORATORY U. S. DEPARTMENT OF ENERGY UT-BATTELLE

T.M. Biewer, ORNL

## **Cable length verification**



Estimated cable length from Oct outer limiter guide tube to top of outer vessel at Oct  $5 = \frac{-15m}{10}$  However, some extra might need to be added to be safe. This does not include the length required ex-vessel to the power supply etc.

OAK RIDGE NATIONAL LABORATORY U. S. DEPARTMENT OF ENERGY



**Cable allocation** 

CA-10230-000								
Oak Ridge Natl Lab	Wire Budget							
Device Wire AWG	Variable Attenuator	100W IHLS	5W IHLS	Photopic Detecor	Si Detector	Ext Range InGaAs	LED Lamp Driver	TOTAL
22			2					2
20				1	1	1		3
18								0
16								0
14								0
12		2						2
Drain/Shield		1	1	1	1	1		5
TOT # Wires	0	3	3	2	2	2	0	12
		2conductor with	2conductor					1
		shield & drain	with shield &	RG-58	RG-58			1
Wire Type		wire	drain wire	Coaxial	Coaxial	RG-58 Coaxial		1
Number of Channels	1	2	2	1	1	1	1	
Total number of contacts required								18

 Need to finalize the number of each type of wire for incorporation into the cable and connector specification.

OAK RIDGE NATIONAL LABORATORY U. S. DEPARTMENT OF ENERGY



T.M. Biewer, ORNL

# **Schedule and other**

- Finalizing the Statement of Work and Quote
  - Monday (next week)
- Engineering drawings of the sphere
  - End of April
- Ensure JET hardware headed towards Labsphere
  - May
- Production and testing
  - May/June
- Shipment to JET
  - June
- RH testing and prep.
  - July
- ICLS use in JET
  - September

OAK RIDGE NATIONAL LABORATORY U. S. DEPARTMENT OF ENERGY

